PRINCESS S66 ADVANCED INFORMATION PACK



CONTENTS /

PRINCESS S66

Introduction	3
Profiles	4
Exterior	6
Interior	9
Layouts	19
Delivering an Exceptional Experience	2
Principal Dimensions	2



INTRODUCTION


There is an undeniable presence about the new S66. Her slender streamlined form somehow also exudes a predatory air. A lightweight deep-V hull delivers on this promise with breath-taking agility up to 38 knots. When at anchor, peacefulness descends onto her generously appointed deck areas, which include a spacious foredeck seating area, whilst her hydraulic bathing platform and 3.3m tender garage become the perfect base for watersports.

PROFILE



WHITE HULL

PROFILE OPTIONS



BLUE HULL WITH BATHING PLATFORM

EXTERIOR



6

EXTERIOR



7

EXTERIOR



8


INTERIOR



SALOON



SALOON











GALLEY





MASTER STATEROOM



MASTER STATEROOM










MASTER STATEROOM BATHROOM




FORWARD STATEROOM




FORWARD STATEROOM BATHROOM




LOWER DECK AREA



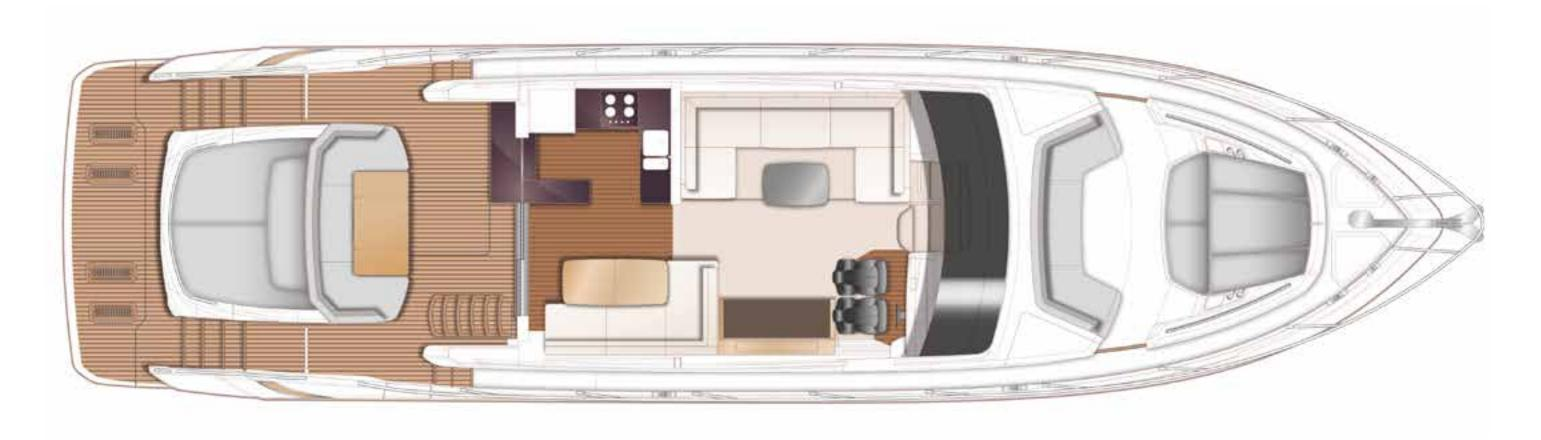




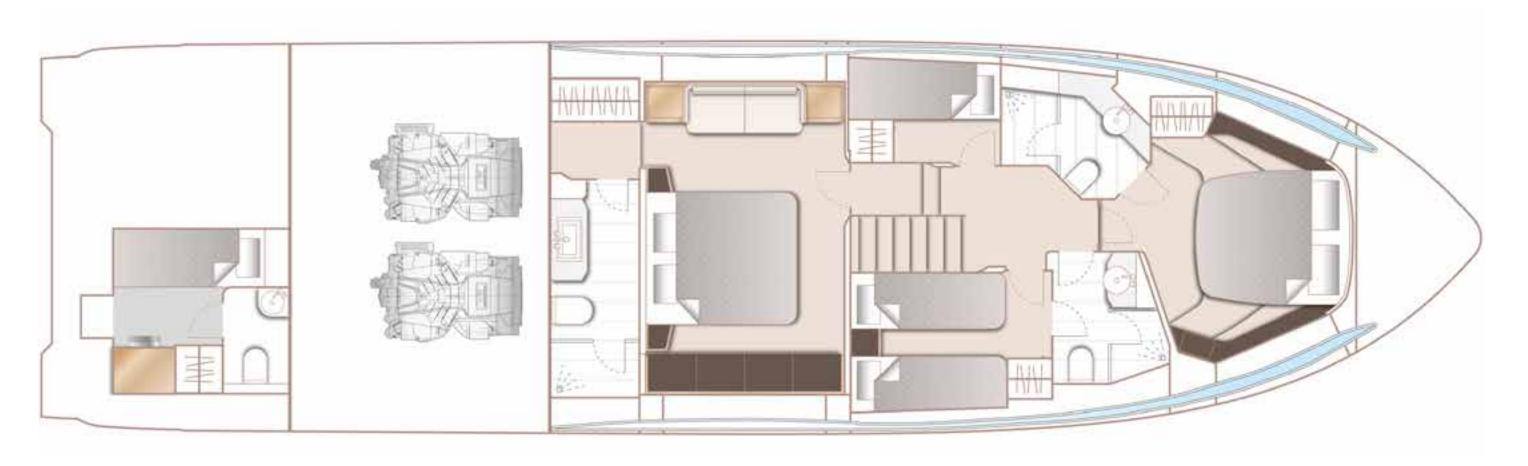
LAYOUTS



SPORTBRIDGE



MAIN DECK

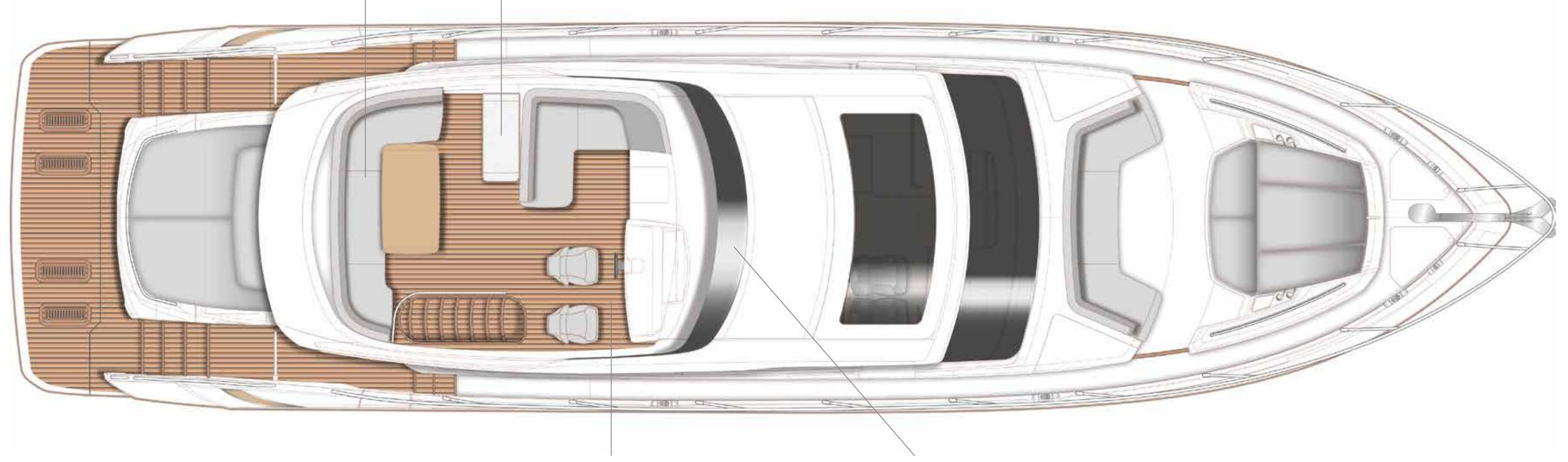


LOWER DECK

SPORTBRIDGE LAYOUT

Large U-shaped upholstered seating, teak table, radio/iPod/MP3 with waterproof speakers, and clear view hatch to aft cockpit

Wetbar with barbecue, sink, waste bin and storage; top loading coolbox at helm position



Dual station instruments and controls (see lower helm position on page 25); twin helm seats with fore and aft adjustment for helmsman, and adjustable steering wheel

Wind deflector screen

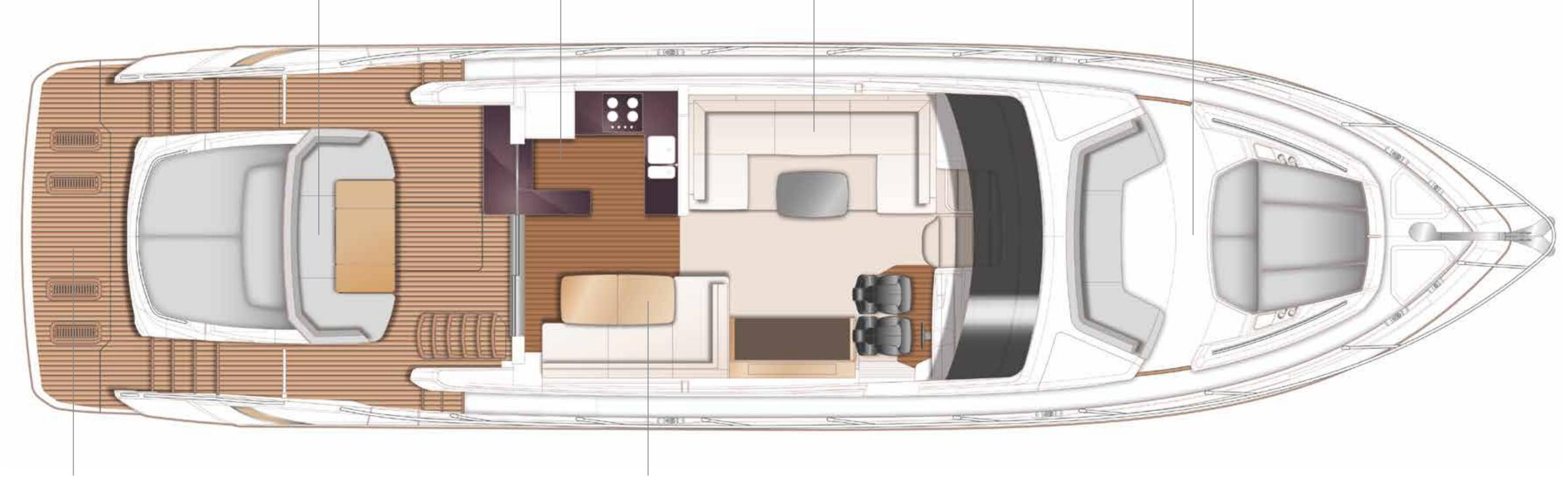
MAIN DECK LAYOUT

Cockpit with U-shaped seating/dining area with folding teak table, sunbed aft; twin transom doors leading to bathing platform

Galley with Solid Surface worktop, ceramic 4-zone hob and extractor, combination microwave/convection oven with grill, twin-bowl stainless-steel sink with mixer tap, dishwasher, full height fridge/freezer (270L), blinds or sunscreens to all windows and doors, and planked timber flooring

Saloon with U-shaped sofa, coffee table, sideboard unit opposite with bottle and glass storage, refrigerator, icemaker, UHD LED TV (49") on rise and fall, and audio stereo system with Blu-ray player and speakers (4)

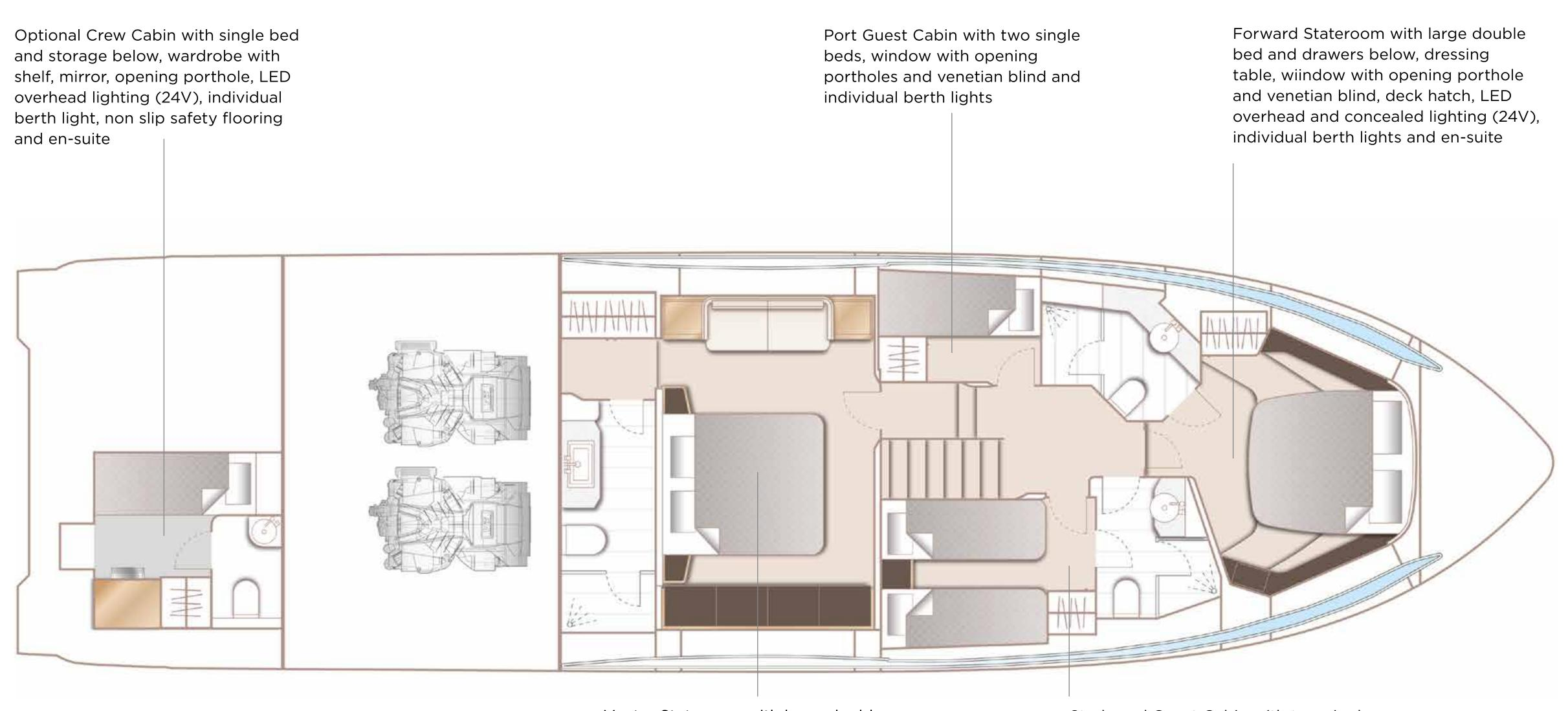
Foredeck sunbathing area with cushions and integrated adjustable headrests



Illuminated crown logo to transom; garage(to take tender up to 3.3m) with electro-hydraulic door and tender launch system with electric winch; retractable bathing ladder (manual) in side of hydraulic platform; transom steps to access stern from bathing platform when in lowered position

Dining Area with L-shaped sofa, folding dining table, stainless steel framed sliding door to cockpit with integrated hinging window aft of galley, blinds or sunscreens to all windows and doors, LED overhead and concealed lighting (24V), and planked timber flooring

LOWER DECK LAYOUT




Master Stateroom with large double bed and drawers below, twin bedside tables, dressing table, sofa, 40" UHD LED TV, audio stereo system with Bluray player and speakers (2) and en-suite Starboard Guest Cabin with two single beds with drawers below (with option of double bed convertion), bedside table, window with opening portholes and venetian blind, LED overhead and concealed lighting (24V), individual berth lights and en-suite

DELIVERING AN EXCEPTIONAL EXPERIENCE

Owning a S66 isn't just about having a yacht, it's also about becoming part of an exclusive club. Belonging to the Princess family is a lifelong privilege, and our exclusive worldwide dealer network means you are never far from a friendly face.

Owning a Princess gives you unique benefits and exceptional experiences, such as Princess Lifeline, a 24/7 international SOS service providing all new owners with free access to medical and security assistance, powered by MedAire. Princess owner's can contact the Princess Lifeline when planning a trip for medical and safety recommendations or can call to receive medical and security advice and support while at sea and ashore.

Also with the S66, gone are the days of large owner manuals, and instead you can find anything you might need available on a bespoke S66 app, in a range of language options.





A familiarisation course prior to despatch means you can confidently take on the waves in your new yacht, and our calendar of exclusive Princess owner events and parties means you will always have somewhere to head for next.

From the first conversation you have with Princess to the personalised treatment with our aftersales experts, you can expect the highest quality of care and attention, coupled with our legendary dose of joie de vivre.

Princess: Experience the Exceptional.

SPECIFICATION

PRINCIPAL DIMENSIONS

Length overall (incl pulpit)66'10"20.32mLength overall (excl pulpit)65' 11"20.03mBeam16' 9"5.08mDraft (at full load) approx.4'9"1.47m

Displacement approx (light ship) 30.5 tonnes

Fuel capacity 4100 litres /902 gal / 1083 USG
Water capacity (incl. calorifier) 873 litres / 192 gal / 230 USG
Hot Water calorifiers 73 litres / 16 gallon / 19 USG
Blackwater capacity 272 litres / 60 gal / 72 USG

ENGINES

MAN V8 (2 x 1200mhp)

Maximum speed - 33-35 knots[†]

MAN V12 (2 x 1400mhp)

Maximum speed - 36-38 knots[†]

[†] Speeds are given at half load condition with boat to standard specification and with no additional equipment on board. Speeds are estimated and given in good faith but without warranty.

FOR FURTHER INFORMATION PLEASE CONTACT: Your respective sales manager Information disclaimer: The details contained in this document were correct at the time of publication. Princess Yachts Limited reserves the right to modify or change the specification.

